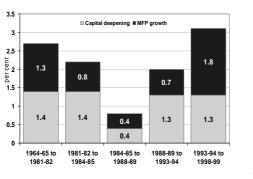
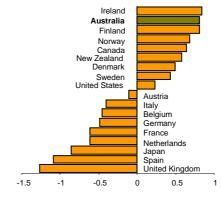
Australia's productivity turnaround



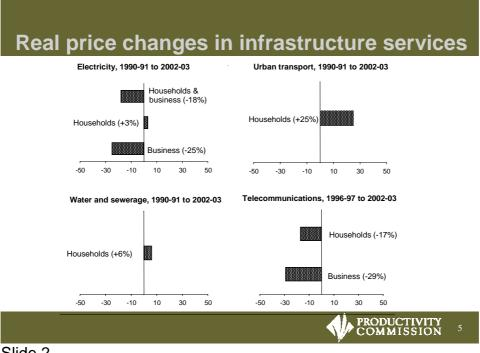
Average labour productivity growth

Relative MFP performance



PRODUCTIVITY COMMISSION

Slide 1





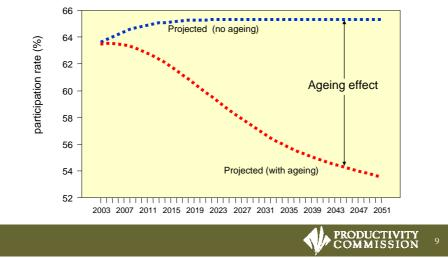
Growth by region, 1996–2001

Region	Population	Employment	Income
	%	%	%
Metropolitan	7.1	9.8	17.1
Regional - coastal	5.3	7.2	15.1
Regional - inland	1.7	5.7	13.3
Remote	2.7	3.5	14.7

PRODUCTIVITY COMMISSION

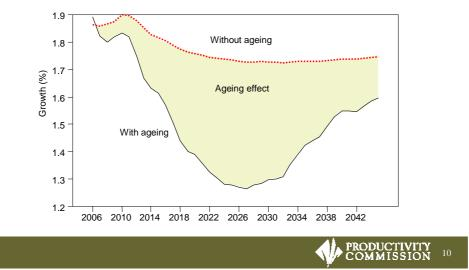
Slide 3

Labour participation will fall



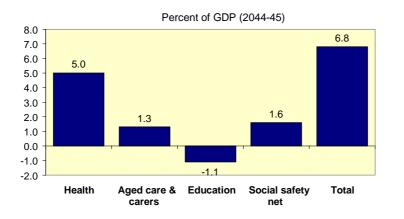
Slide 4

Economic growth slumps



Slide 5

Fiscal pressure rises





Slide 6