### Factsheet

# Police services (Chapter 6)

Under embargo until 1.00 am on Friday, 29 January 2010

For personal use only. Third parties should not be approached until the embargo is lifted.

# Steering Committee for the Review of Government Service Provision

## POLICE SERVICES (CHAPTER 6)

- This chapter reports on the operations of the police agencies of each State and Territory government, including the ACT community policing function performed by the Australian Federal Police.
- Recurrent expenditure on community policing services across Australia was approximately \$7.85 billion (or \$363 per person) in 2008-09 (p. 6.10). Police agencies employed 64 315 staff in 2008-09 (p. 6.6).
- Information is included on recorded crime, perceptions of safety and crime, and outcomes of investigations. For example, data are reported on recorded victims of personal crime (pp. 6.31–34), public perceptions of safety and public perceptions of particular personal crimes as a problem (pp. 6.21–26), as well as the proportion of particular personal crimes that were finalised within 30 days of the offence being known to police (pp. 6.41–44).

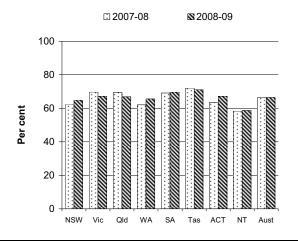
# Objectives of police services

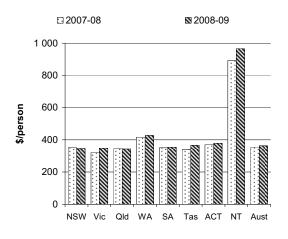
- to allow people to undertake their lawful pursuits confidently and safely
- to bring justice to those people responsible for committing an offence
- to promote safer behaviour on roads
- to support the judicial process to achieve efficient and effective court case management and judicial processing, providing safe custody for alleged offenders, and ensuring fair and equitable treatment of both victims and alleged offenders.

#### Selection of results

People who were 'satisfied' or 'very satisfied' with police services<sup>a</sup> (p. 6.16)

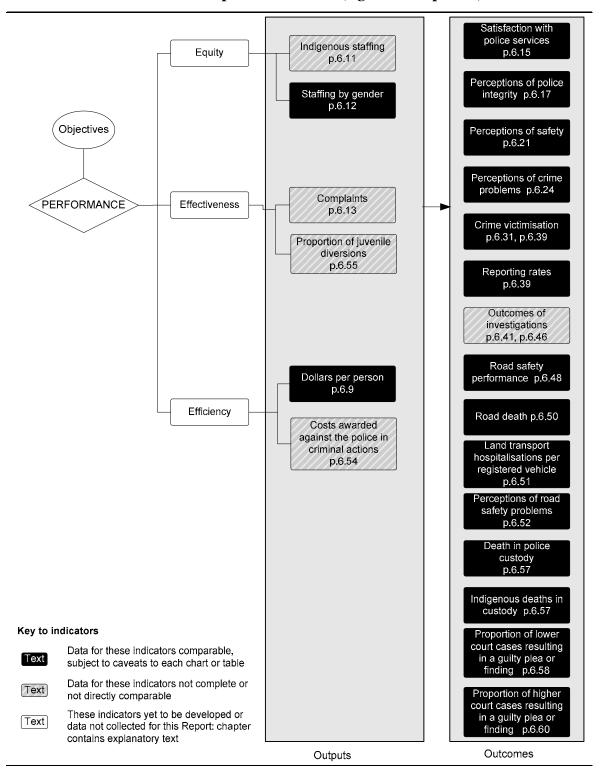
Real recurrent expenditure, less revenue from own sources and payroll tax, for police services<sup>a</sup> (p. 6.10)





<sup>&</sup>lt;sup>a</sup> Data and caveats for these figures are available electronically on the CD-ROM enclosed with the Report and from the website for the Review of Government Service Provision (www.pc.gov.au/gsp/reports/rogs/2010). Data may be subject to revision. The most recent data will be available on the Review website.

# Performance indicators for police services (figure 6.4, p. 6.8)



## [END]

Background information:Lawrence McDonald, Head of Secretariat03 9653 2178/0421 584 905Other information:Clair Angel, Media and Publications02 6240 3239/0417 665 443

Please do not approach other parties for comment before Friday 29 January 2010.

Media copies of this report are available from Clair Angel on 02 6240 3239.

Hard copies of this publication are available from Canprint Communications (ph. 1300 889 873 or email sales@infoservices.com.au). The report will be available via the Internet at www.pc.gov.au on the morning of Friday 29 January 2010.

Tables with an 'A' suffix (eg table 6A.5) are in the attachments on the CD-ROM or on the Review website.